

# Supplier Connect Global Invoice Lookup Tool Guide

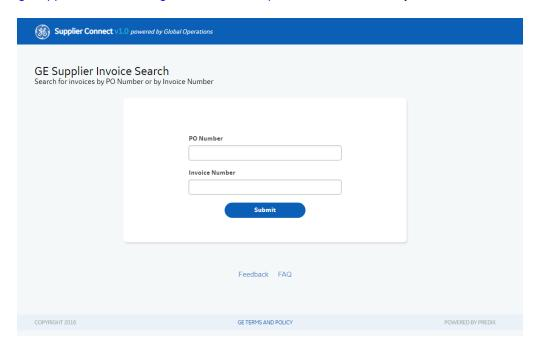
https://www.gesupplierconnect.com/globalinvoicelookup/#/home

# FAQ (Frequent Asked Questions)

- 1. What web address should I use to go to GE Global Invoice Lookup tool?
- 2. Do I need to register to be able to access the Invoice Lookup tool?
- 3. How can I search for Payments / Invoice details?
- 4. How can I submit queries related to Invoices or Payments?

# 1. What web address should I use to go to GE Global Invoice Lookup tool?

To access to GE Global Invoice Lookup tool, you should type or paste the <a href="https://www.gesupplierconnect.com/globalinvoicelookup/#/home">https://www.gesupplierconnect.com/globalinvoicelookup/#/home</a> address into your Internet browser.

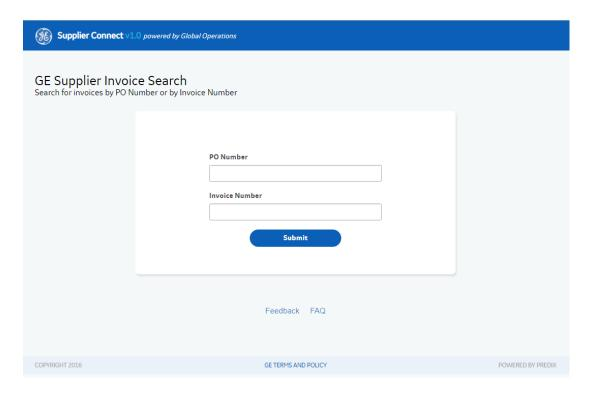


### 2. Do I need to register to be able to access the Invoice Inquiry Tool?

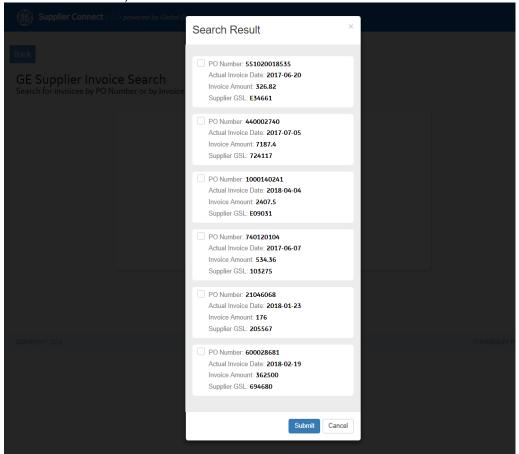
No registration is required for accessing the Supplier Connect Global Invoice Lookup tool.

## 3. How can I search for Payments / Invoice details?

Step 1: Put a PO number or an Invoice Number and press submit



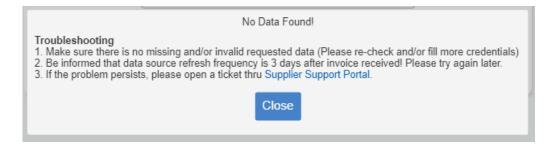
**Step 2**: Based on your PO or invoice, choose the searched item (for authorization, additional information should be known based on PO or Invoice: Invoice number, invoice amount, invoice date or GSL number, PO Number and Invoice Date).



**Important Note**: Please take a note of the following simple rules:

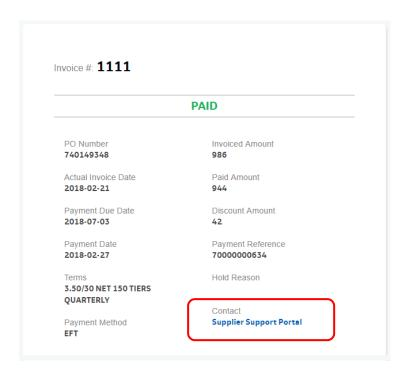
- 1. Tick the preferred items and click on Submit
- 2. Multiply items can be choose
- 3. Please ask about special characters usage (Invoice Number) from your GE Buyer or Business contact

Step 3: If an invoice/payment cannot be found in the system, the following error message will display:



This means that either you did not enter the fields correctly or your invoice still has not reached our Accounts Payable Team. To be able to get more information about your invoice/payment, please raise a query thru <a href="Supplier Support Portal">Supplier Support Portal</a>.

**Step 4**: If an invoice/payment is found in the system, and further information required, please click on "Supplier Support Portal" To raise a query with our Accounts Payable Customer Service team.

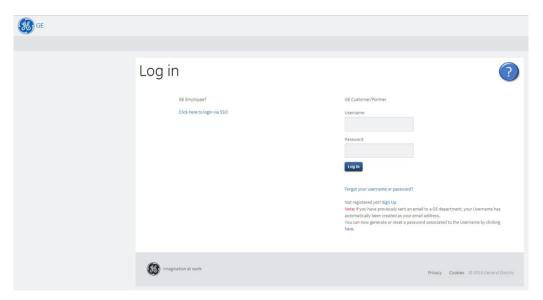


### 4. How can I submit queries related to Invoices or Payments?

**Step 1**: To raise a query with our Accounts Payable Customer Service team, you can type or copy/paste the following direct link into your Internet browser:

https://gecorp.custhelp.com/app/utils/login\_custom/redirect/S2PSupplierSupport%2Fcustomer\_inquiry

**Step 2**: Fill in required information on the form. Mandatory fields are marked with asterisk (\*). Depending on the type of the query, additional fields to fill in will display.



**Step 3**: After you successfully submitted your ticket, you will also receive an email notification with the ticket number and link to the request you have opened.

**Step 4**: Any further updates for the ticket will be provided by email using the same form. You can add any extra comments if needed using the click here option or copying the link and pasting it into your browser.